

#### **Decorative Elements and Accents**

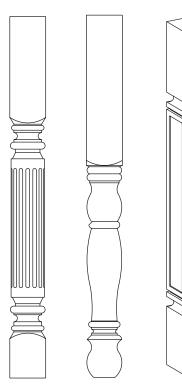
Conestoga has partnered with some of the leading industry providers of decorative woodcarvings to bring you this inclusive collection. Conestoga's accessory offering includes a wide variety of corbels, legs, columns, corner posts, and other decorative elements. Items ordered from this collection will be consolidated with the rest of your Conestoga products and ship as a complete order. Because of transportation time required from some suppliers, additional lead-time may be necessary.

- Specie availability varies by product and is indicated by the specie part number listed with each product drawing. Pricing for all items can be found on the Customer Business Portal.
- Because of the various manufacturing and sanding techniques used to produce these decorative products, slight variations in finished appearance may occur. These variations will not be considered defective.
- Due to the size and complexity of design, many of these products utilize edge glued lumber. This may result in grain pattern, wood color and finish variations.
- In addition to the wood carvings and turnings shown on the following pages, Conestoga has
  established a comprehensive program with Art For Everyday. Known for their exquisite carving
  capabilities, Art for Everyday is a leader in carved components and provides Conestoga access
  to thousands of carved items. Complete images and price lists can be found on the Customer
  Business Portal, under the Marketing Resources tab. All Art For Everyday products can receive any
  of Conestoga's standard finishes.

#### **Finishing**

Conestoga offers finishing on all decorative elements and accents. This allows you to simplify your shop process and purchase accessories along with your finished door order. See the Finishing Program Section for available stain, Colourtone, primer, Prism Paint and glaze combinations.









#### **Decorative Turning Program**

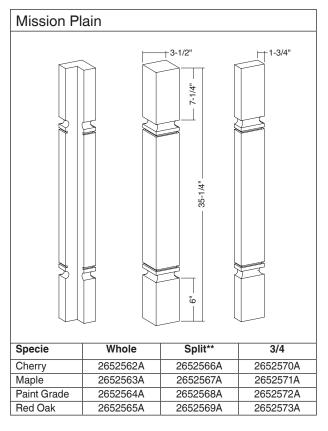
Conestoga's turning offering features a large collection of columns, table legs, island posts and feet. The offering consists of standard products shown on the following pages, as well as the capability to produce a variety of custom turnings. These items may include stair and furniture parts, tall columns and non-standard species.

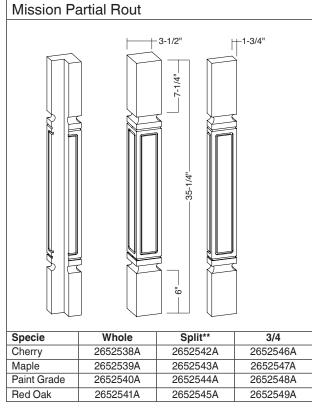
#### Standard Offering

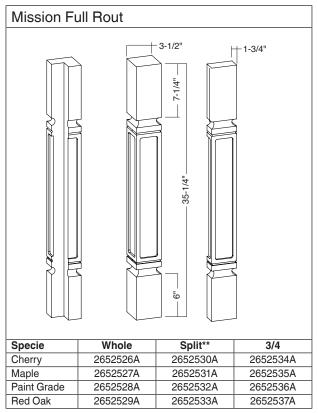
- Conestoga's standard offering of table legs, island posts and feet is typically available in the industry's most popular species. Depending on the item, Paint Grade will be an unselected closedgrain hardwood.
- The majority of table legs and island posts are available in three options whole, split and 3/4. This allows for consistency within the design of the kitchen or bath while also providing flexibility in the manner in which the legs are used.
- Whole and 3/4 items can be ordered individually, while splits must be ordered in pairs.
- Lead-times for table legs, island posts and feet are 7-10 days. Some items can be expedited; refer
  to footnotes at the bottom of each page for expedite availability.
- Parts must be ordered by part number according to specie and whole, split or 3/4.

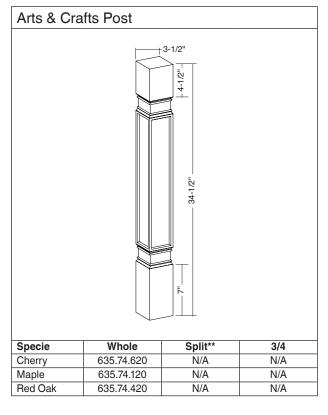


## **Table Legs and Decorative Columns**



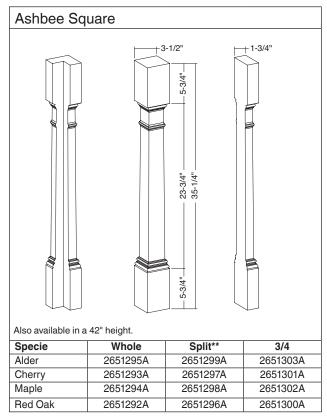


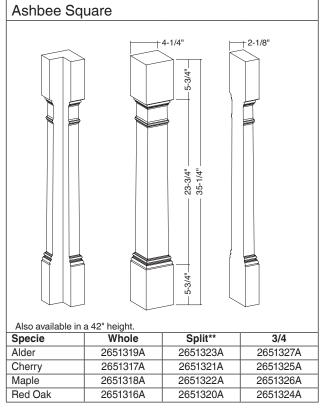


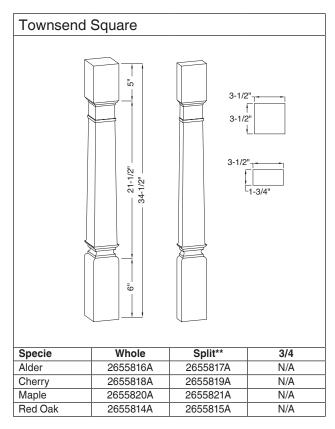


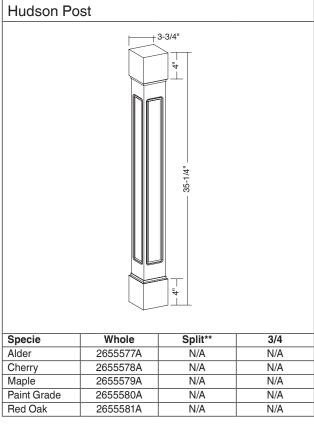
<sup>\*\*</sup>Must purchase in pairs.



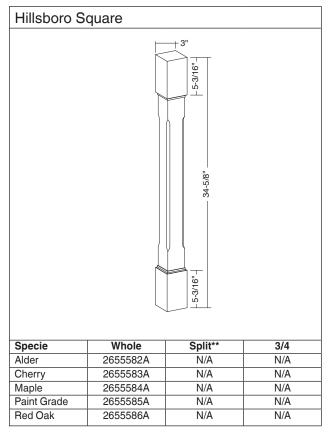


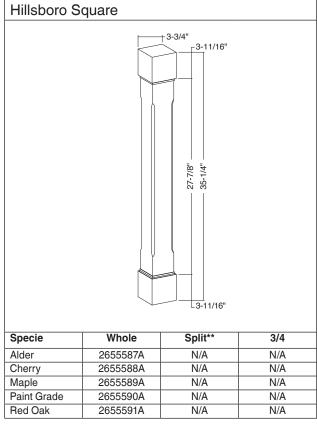


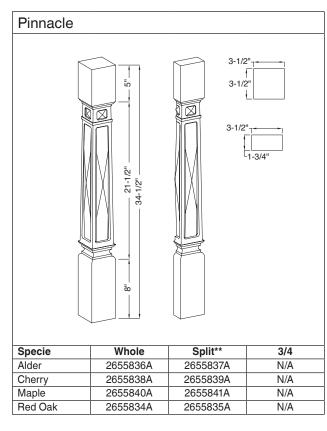


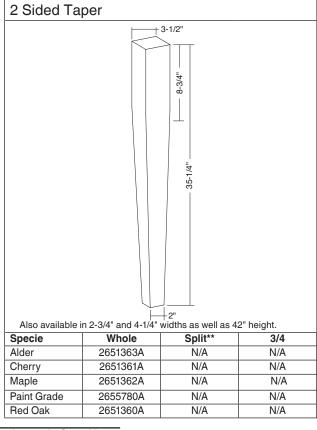






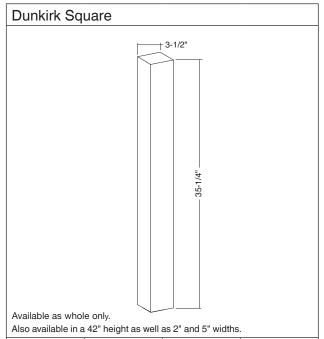




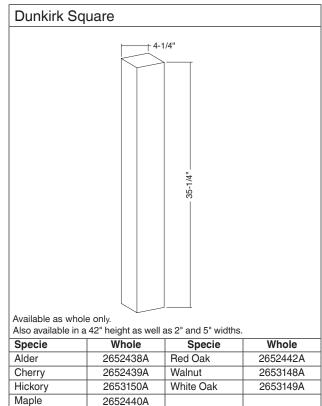


<sup>\*\*</sup>Must purchase in pairs.

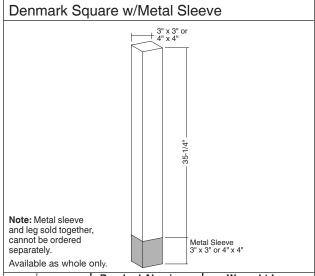




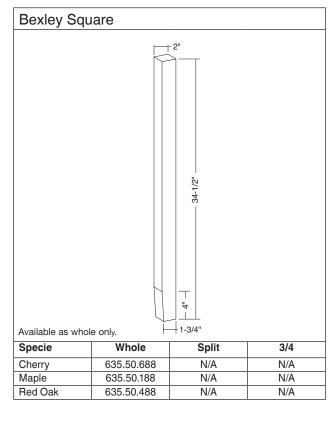
Specie	Whole	Specie	Whole
Alder	2652428A	Red Oak	2652432A
Cherry	2652429A	Walnut	2653142A
Hickory	2653144A	White Oak	2653143A
Maple	2652430A		
Paint Grade	2652431A		



2652441A



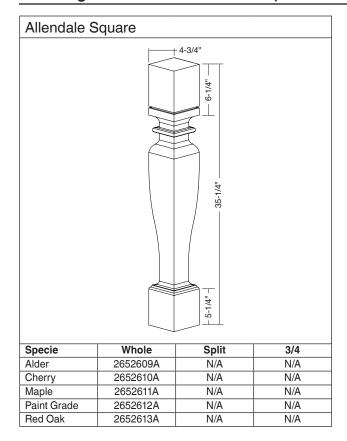
		Brushed Aluminum	Wrought Iron
Size	Specie	Whole	Whole
	Alder	2655956A	2655957A
3"	Cherry	2655958A	2655959A
٥	Maple	2655960A	2655961A
	Red Oak	2655962A	2655963A
	Alder	2655964A	2655965A
4"	Cherry	2655966A	2655967A
+	Maple	2655968A	2655969A
	Red Oak	2655970A	2655971A



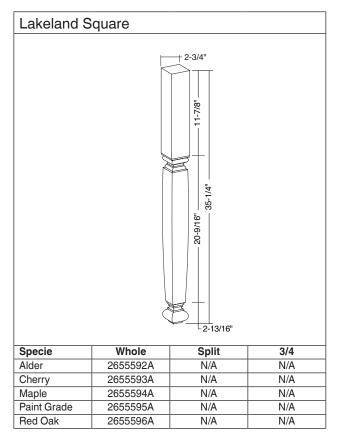
Please refer to pricing through Con-Nex, our online ordering program

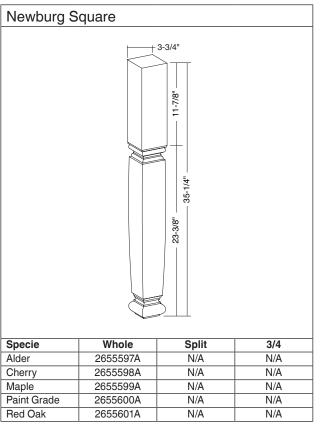
Paint Grade

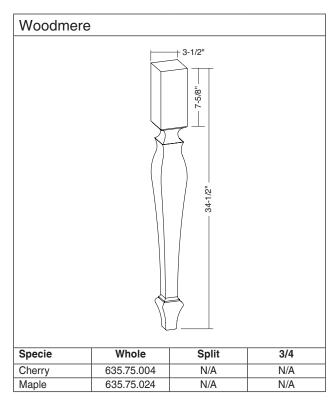




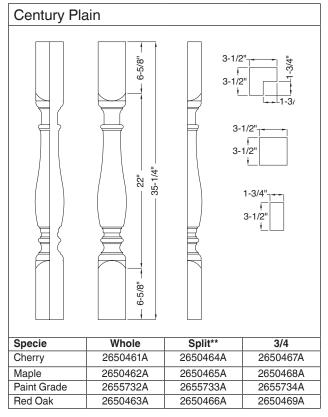


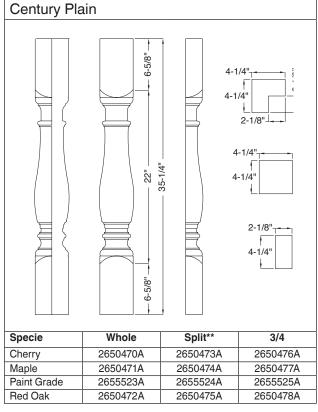


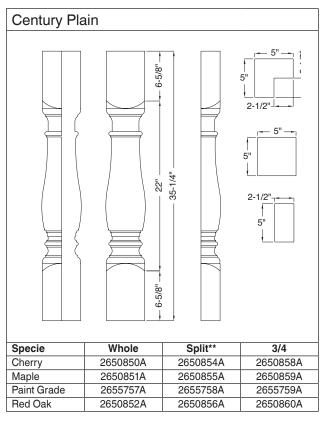


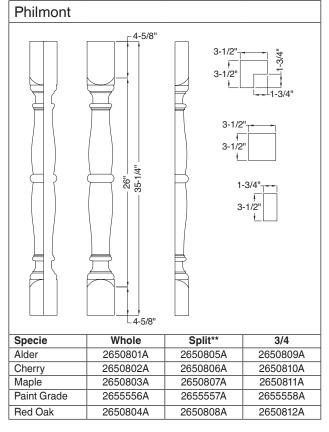






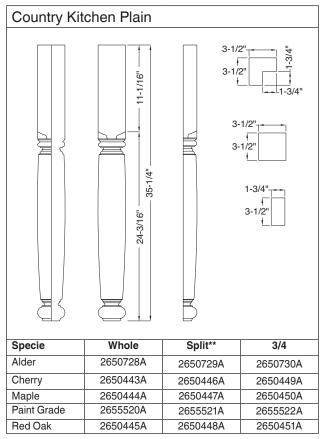


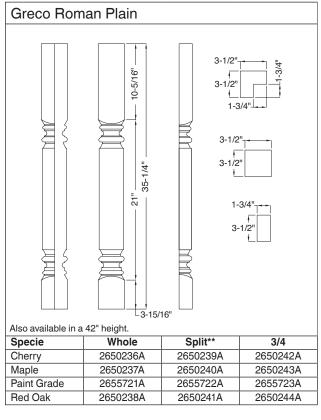


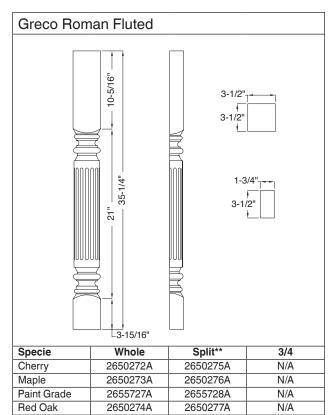


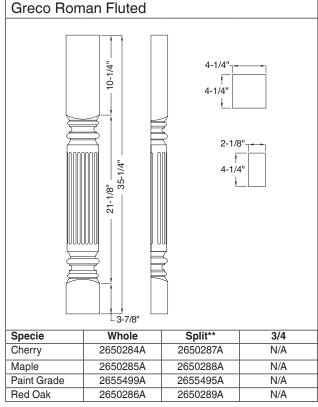
<sup>\*\*</sup>Must purchase in pairs.







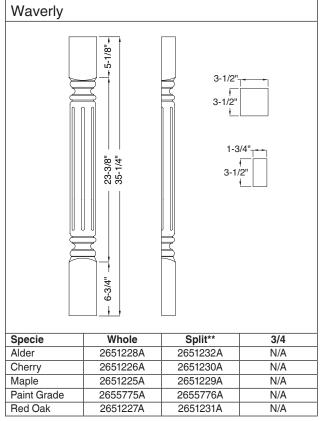


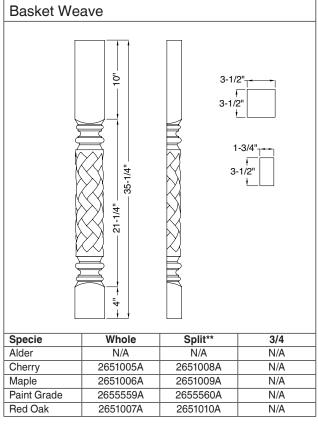


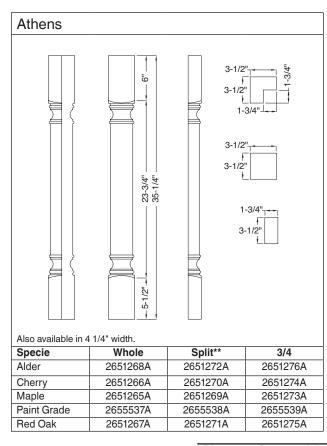
Please refer to pricing through Con-Nex, our online ordering program

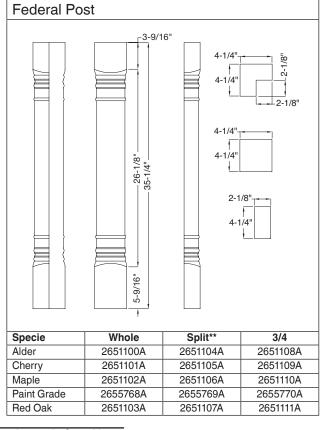
\*\*Must purchase in pairs.











<sup>\*\*</sup>Must purchase in pairs.



#### **Receptacle Notching**

- Receptacle notching is a custom millwork option developed to allow electrical service installations on island post applications.
- Receptacle notching is available on select table legs/posts only and is not available on feet, corbels, appliqués or other ornaments.
- Available only with whole legs splits and 3/4 options are not available.
- Receptacle box and wiring is not included. Check your building codes for proper box and wiring codes.
- Holes for the wiring will be drilled in only one of the four locations left, right, top or back.
   You must specify the hole location for wiring. We do not drill through the entire length of the table leg/post.
- If choosing 3-1/2" wide table legs, please be aware that some outlet covers may extend beyond the column width. This is due to +/- tolerances of both the table leg and the outlet cover.
- The dimensions of the rout are 2.375" wide, 2.875" deep and 4.125" high.
- For a beginning point of reference for machining the notch, you must indicate the height from the top of the leg to the start of the rout (see drawing on following page).
- Receptacle covers are available through Conestoga's Wood Outlet Cover program, or through many home centers.
- Customization of receptacle notch not available.
- Lead-time of 5 additional days is required for this option.



#### Duplex receptacle solid wood outlet plate

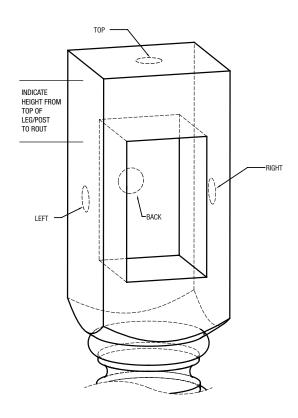
- See page 12.16 for a listing of available species. Overall dimensions are 3-1/2" wide by 5-3/4" high.
- Table legs/posts available with solid wood outlet plates: 2 Sided Taper, Allendale Square, Baldwin Square, Basket Weave, Century Plain, Greco Roman Fluted, Greco Roman Plain, Mission Full Rout, Mission Partial Rout, Mission Plain, Newburg Square and Waverly.

#### Duplex receptacle nylon outlet plate

- Available from most home centers or hardware stores. Overall dimensions are typically 3-1/8" wide by 4-3/4" high.
- Table legs/posts available with nylon outlet plates: 2 Sided Taper, Allendale Square, Ashbee Square, Baldwin Square, Basket Weave, Century Plain, Greco Roman Fluted, Greco Roman Plain, Mission Full Rout, Mission Partial Rout, Mission Plain, Newburg Square and Waverly.

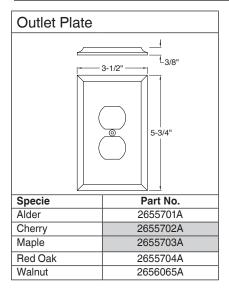


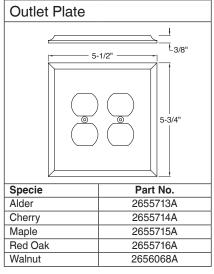
Receptacle Notching Order Form	
Customer Name:	Order Date:
Customer#:	P0#:
Leg/Post Part #:	Leg/Post Description:
Specie:	Quantity:
Hole location for wiring: Left Back Top Right	Height from top to rout (see diagram below):
Finish (if applicable): Glaze:	Sheen: 10° 30°
Special Instructions:	

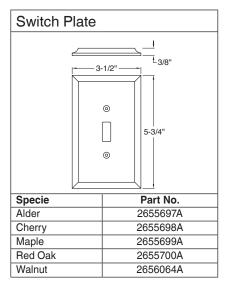


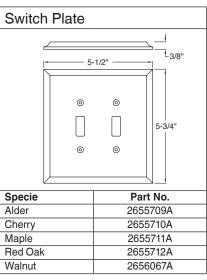


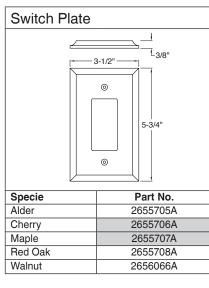
#### **Outlet and Switch Plates**

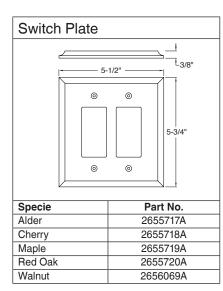


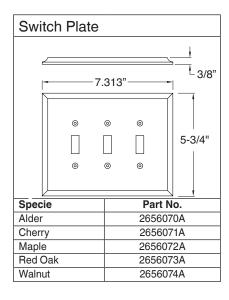


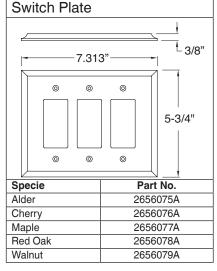


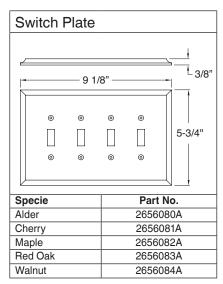






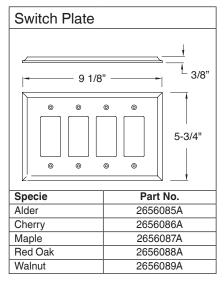


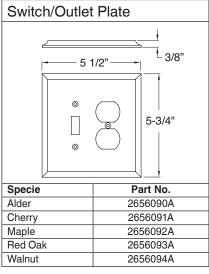


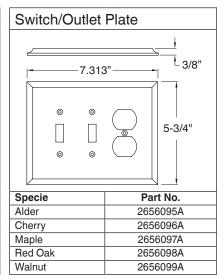


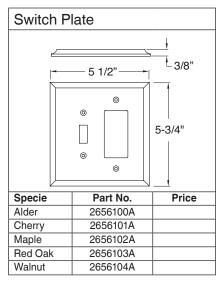


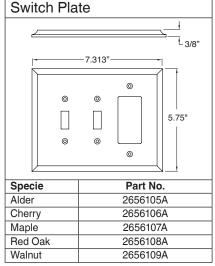
#### **Outlet and Switch Plates (continued)**







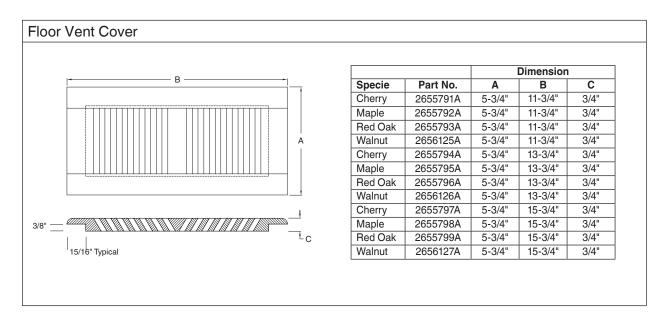


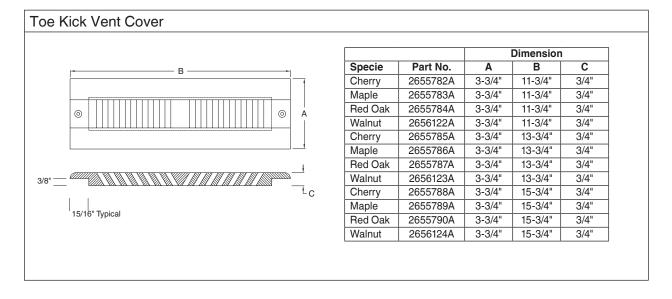




#### **Vent Covers**

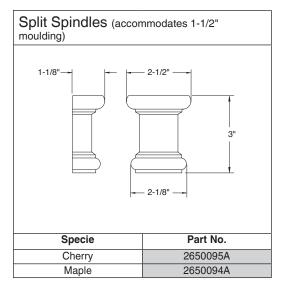
- All vent covers crafted from solid hardwoods and made in the USA.
- Vent covers are made to fit seamlessly with your hardwood floors, against the toe kicks of your kitchen cabinets, against baseboards and walls.
- Toe Kick Vent Cover is pre-drilled to accept two mounting screws.
- Fixed slats diffuse air in two directions (non-adjustable).
- Custom sizes and designs are available. Contact Special Designs for a quote.
- Vent covers are available unfinished or finished; reference the Finishing Program Section for finish
  options and pricing.
- Lead-time 10 days unfinished, add 5 days for finishing.

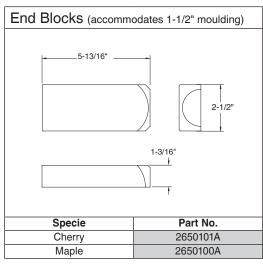


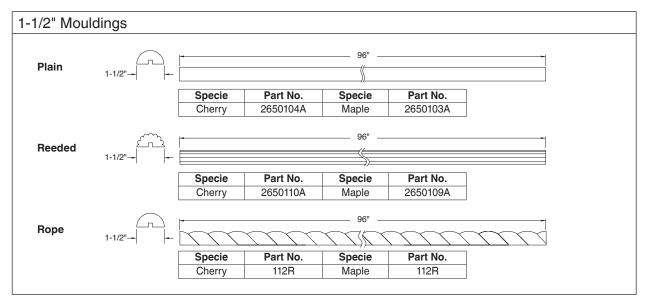




#### Create a Column



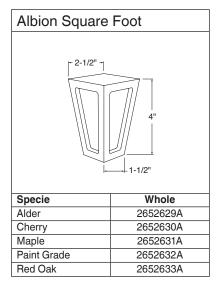


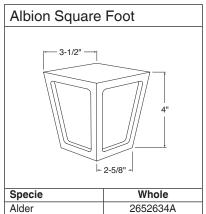


Standard lead-time is 7-10 days, expedites not available.



#### **Wood Feet**





Cherry

Maple

Paint Grade

Red Oak

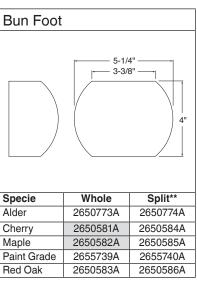
2652635A

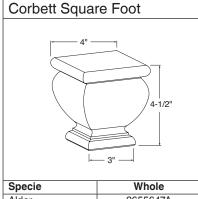
2652636A

2652637A

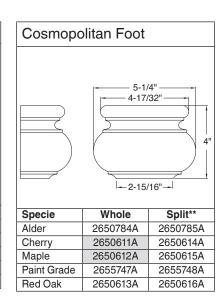
2652638A

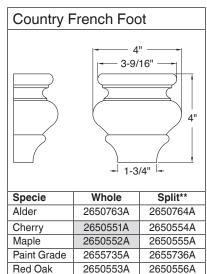
Bailey Square Foot		
3-1/2" — 4" — 4" — 4" — 4" — 4" — 4" — 4" —		
Specie	Whole	
Alder	2652624A	
Cherry 2652625A		
Maple 2652626A		
Paint Grade 2652627A		
Red Oak 2652628A		

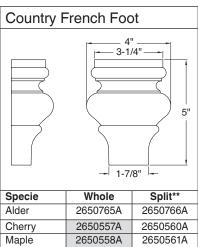


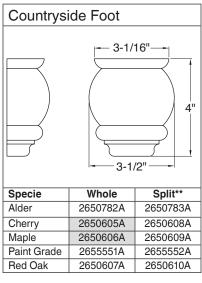


Whole
2655647A
2655648A
2655649A
2655650A
2655651A









## Please refer to pricing through Con-Nex, our online ordering program

2655737A

2650559A

2655738A

2650562A

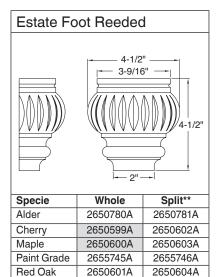
Paint Grade

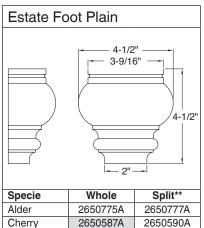
Red Oak

<sup>\*\*</sup>Must purchase in pairs.



#### **Wood Feet (continued)**





2650588A

2655741A

2650589A

2650591A

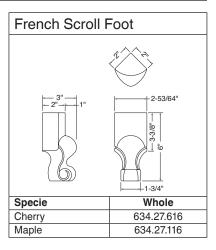
2655742A

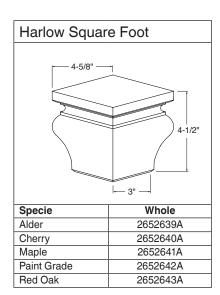
2650592A

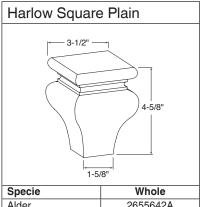
Maple

Paint Grade

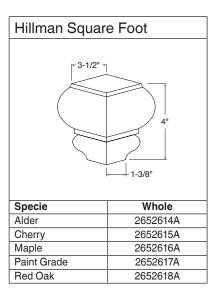
Red Oak

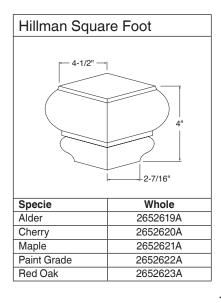


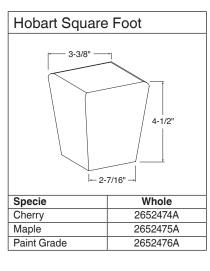


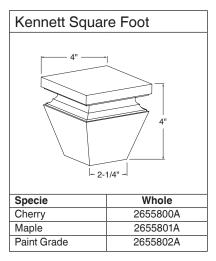


1		
Specie	Whole	
Alder	2655642A	
Cherry	2655643A	
Maple	2655644A	
Paint Grade	2655645A	
Red Oak	2655646A	







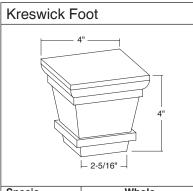


#### Please refer to pricing through Con-Nex, our online ordering program

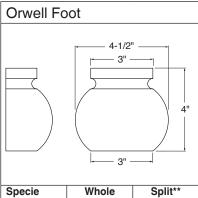
\*\*Must purchase in pairs.



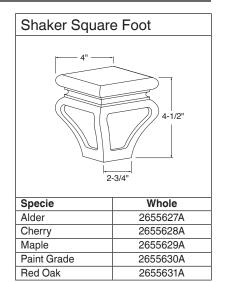
## **Wood Feet (continued)**

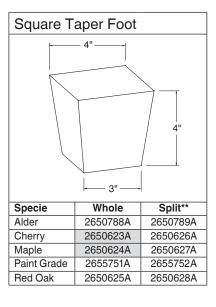


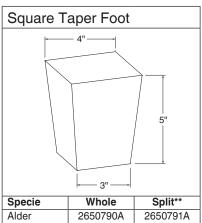
Specie	Whole
Alder	2653056A
Cherry	2653057A
Maple	2653058A
Paint Grade	2653059A
Red Oak	2653060A



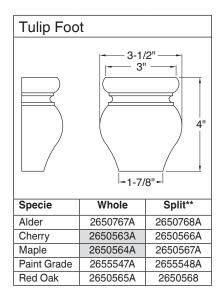
Specie	Whole	Split**
Alder	2652418A	2652423A
Cherry	2652419A	2652424A
Maple	2652420A	2652425A
Paint Grade	2652421A	2652426A
Red Oak	2652422A	2652427A

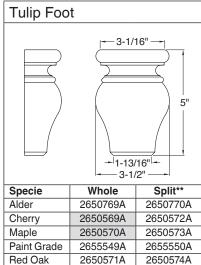


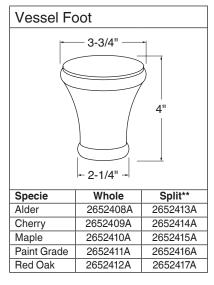




l3"l			
Specie	Whole	Split**	
Alder	2650790A	2650791A	
Cherry	2650629A	2650632A	
Maple	2650630A	2650633A	
Paint Grade	2655753A	2655754A	
Red Oak	2650631A	2650634A	



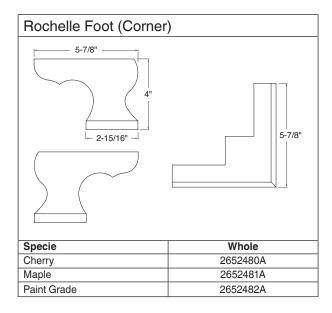


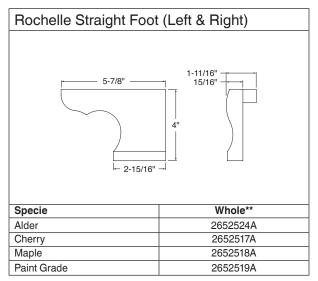


<sup>\*\*</sup>Must purchase in pairs. Standard lead-time is 7-10 days.



## **Wood Feet (continued)**







#### **Metal Feet**



#### **Triframe Foot**

- Made from steel, laser cut, then hand welded.
- Choice of Gunmetal Grey and Wrought Iron powder coated finishes.
- Available in 6" and 9" heights.
- · Usable outdoors as well as indoors.
- Works well with free-standing cabinets. 9" feet make free standing cabinets ADA compliant.
- Sold as individual pieces for a pair, must order two feet.

Triframe Foot Part Number*			
Finish 6" Foot 9" Foot			
Gunmetal Grey 2655973A 2655978A			
Wrought Iron	2655976A	2655981A	

<sup>\*</sup>Part number reflects each.

Standard lead-time is 7-10 days, expedites not available.




#### **Metal Shelf Supports**









#### **Shelf Supports**

- Provide attractive alternatives to the traditional floating shelf.
- The Shelf Strap and Elliptical Bracket are available in 8" and 12" depths.
- · Finish options include Gold, Gunmetal Grey, Stainless Steel and Wrought Iron powder coated finishes. Installation screws in matching finish are included.
- It is imperative that the shelf supports are secured into wall studs with installation screws. Conestoga will not be responsible for shelf failure due to inadequate installation techniques or materials.
- · Wood shelves not included. Wood shelves can be ordered as 3/4" or 1" thick slabs in any specie. Note: 60" max. length for two shelf straps.
- · For an aged or rustic look on wood shelving, add distressing and wear sanding or utilize the weathered grain option.
- Sold as individual pieces for a pair, must order two supports.

Shelf Strap Part Number*			
Finish 8" Depth 12" Depth			
Gold	2655944A	2655950A	
Gunmetal Grey	2655945A	2655951A	
Stainless Steel	2655948A	2655954A	
Wrought Iron	2655949A	2655955A	

Elliptical Bracket Part Number*			
Finish	8" Depth	12" Depth	
Gold	2655932A	2655938A	
Gunmetal Grey	2655933A	2655939A	
Stainless Steel	2655936A	2655942A	
Wrought Iron	2655937A	2655943A	

<sup>\*</sup>Part Number reflects each



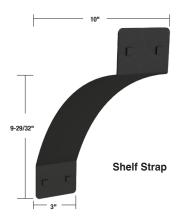
## **Decorative Floating Shelf Straps**

- Add a finishing touch to any of our 10" deep floating shelves with the Lexington Shelf Strap.
- For decorative purposes only. Not intended to be weight bearing.
- Finish options include Gunmetal Grey, Stainless Steel and Wrought Iron powder coated finishes. Installation screws in matching finish are included.
- Sold as individual pieces for a pair, must order two supports.

Lexington Shelf Strap				
Finish	Part No.*			
Gunmetal Grey	2656110A			
Stainless Steel	2656112A			
Wrought Iron	2656113A			

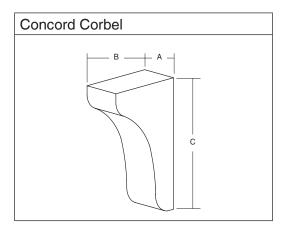
<sup>\*</sup>Part Number reflects each







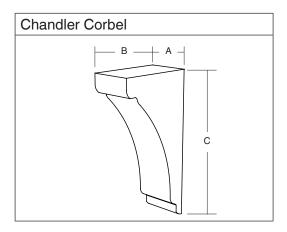
#### **Wood Corbels**



		Dimension			
Specie	Part No.	Α	В	С	
Alder	2652899A	1-3/4"	1-1/2"	3"	
Cherry	2652900A	1-3/4"	1-1/2"	3"	
Maple	2652901A	1-3/4"	1-1/2"	3"	
Paint Grade	2652902A	1-3/4"	1-1/2"	3"	
Red Oak	2652903A	1-3/4"	1-1/2"	3"	
Alder	2652894A	1-3/4"	4"	6-1/2"	
Cherry	2652895A	1-3/4"	4"	6-1/2"	
Maple	2652896A	1-3/4"	4"	6-1/2"	
Paint Grade	2652897A	1-3/4"	4"	6-1/2"	
Red Oak	2652898A	1-3/4"	4"	6-1/2"	
Alder	2652889A	1-3/4"	5"	8-1/16"	
Cherry	2652890A	1-3/4"	5"	8-1/16"	
Maple	2652891A	1-3/4"	5"	8-1/16"	
Paint Grade	2652892A	1-3/4"	5"	8-1/16"	
Red Oak	2652893A	1-3/4"	5"	8-1/16"	
Alder	2652884A	1-3/4"	6"	9-5/8"	
Cherry	2652885A	1-3/4"	6"	9-5/8"	
Maple	2652886A	1-3/4"	6"	9-5/8"	
Paint Grade	2652887A	1-3/4"	6"	9-5/8"	
Red Oak	2652888A	1-3/4"	6"	9-5/8"	
Alder	2652879A	1-3/4"	8"	12-7/8"	
Cherry	2652880A	1-3/4"	8"	12-7/8"	
Maple	2652881A	1-3/4"	8"	12-7/8"	
Paint Grade	2652882A	1-3/4"	8"	12-7/8"	
Red Oak	2652883A	1-3/4"	8"	12-7/8"	

		Dimension			
Specie	Part No.	Α	В	С	
Alder	2652924A	3"	1-1/2"	3"	
Cherry	2652925A	3"	1-1/2"	3"	
Maple	2652926A	3"	1-1/2"	3"	
Paint Grade	2652927A	3"	1-1/2"	3"	
Red Oak	2652928A	3"	1-1/2"	3"	
Alder	2652919A	3"	4"	6-1/2"	
Cherry	2652920A	3"	4"	6-1/2"	
Maple	2652921A	3"	4"	6-1/2"	
Paint Grade	2652922A	3"	4"	6-1/2"	
Red Oak	2652923A	3"	4"	6-1/2"	
Alder	2652914A	3"	5"	8-1/16"	
Cherry	2652915A	3"	5"	8-1/16"	
Maple	2652916A	3"	5"	8-1/16"	
Paint Grade	2652917A	3"	5"	8-1/16"	
Red Oak	2652918A	3"	5"	8-1/16"	
Alder	2652909A	3"	6"	9-5/8"	
Cherry	2652910A	3"	6"	9-5/8"	
Maple	2652911A	3"	6"	9-5/8"	
Paint Grade	2652912A	3"	6"	9-5/8"	
Red Oak	2652913A	3"	6"	9-5/8"	
Alder	2652904A	3"	8"	12-7/8"	
Cherry	2652905A	3"	8"	12-7/8"	
Maple	2652906A	3"	8"	12-7/8"	
Paint Grade	2652907A	3"	8"	12-7/8"	
Red Oak	2652908A	3"	8"	12-7/8"	

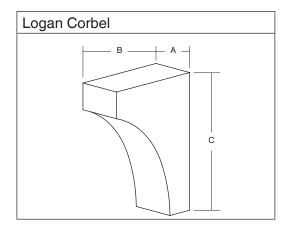




		Dimension			
Specie	Part No.	Α	В	С	
Alder	2652659A	1-3/4"	4"	7-3/16"	
Cherry	2652660A	1-3/4"	4"	7-3/16"	
Maple	2652661A	1-3/4"	4"	7-3/16"	
Paint Grade	2652662A	1-3/4"	4"	7-3/16"	
Red Oak	2652663A	1-3/4"	4"	7-3/16"	
Alder	2652654A	1-3/4"	5"	9"	
Cherry	2652655A	1-3/4"	5"	9"	
Maple	2652656A	1-3/4"	5"	9"	
Paint Grade	2652657A	1-3/4"	5"	9"	
Red Oak	2652658A	1-3/4"	5"	9"	
Alder	2652649A	1-3/4"	5-1/2"	10-5/8"	
Cherry	2652650A	1-3/4"	5-1/2"	10-5/8"	
Maple	2652651A	1-3/4"	5-1/2"	10-5/8"	
Paint Grade	2652652A	1-3/4"	5-1/2"	10-5/8"	
Red Oak	2652653A	1-3/4"	5-1/2"	10-5/8"	
Alder	2652644A	1-3/4"	8"	14-5/32"	
Cherry	2652645A	1-3/4"	8"	14-5/32"	
Maple	2652646A	1-3/4"	8"	14-5/32"	
Paint Grade	2652647A	1-3/4"	8"	14-5/32"	
Red Oak	2652648A	1-3/4"	8"	14-5/32"	

		Dimension			
Specie	Part No.	Α	В	С	
Alder	2652679A	3"	4"	7-3/16"	
Cherry	2652680A	3"	4"	7-3/16"	
Maple	2652681A	3"	4"	7-3/16"	
Paint Grade	2652682A	3"	4"	7-3/16"	
Red Oak	2652683A	3"	4"	7-3/16"	
Alder	2652674A	3"	5"	9"	
Cherry	2652675A	3"	5"	9"	
Maple	2652676A	3"	5"	9"	
Paint Grade	2652677A	3"	5"	9"	
Red Oak	2652678A	3"	5"	9"	
Alder	2652669A	3"	5-1/2"	10-5/8"	
Cherry	2652670A	3"	5-1/2"	10-5/8"	
Maple	2652671A	3"	5-1/2"	10-5/8"	
Paint Grade	2652672A	3"	5-1/2"	10-5/8"	
Red Oak	2652673A	3"	5-1/2"	10-5/8"	
Alder	2652664A	3"	8"	14-5/32"	
Cherry	2652665A	3"	8"	14-5/32"	
Maple	2652666A	3"	8"	14-5/32"	
Paint Grade	2652667A	3"	8"	14-5/32"	
Red Oak	2652668A	3"	8"	14-5/32"	





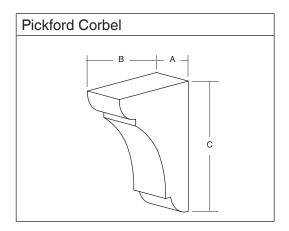
		Dimension			
Specie	Part No.	Α	В	С	
Alder	2652989A	1-3/4"	3"	3"	
Cherry	2652990A	1-3/4"	3"	3"	
Maple	2652991A	1-3/4"	3"	3"	
Paint Grade	2652992A	1-3/4"	3"	3"	
Red Oak	2652993A	1-3/4"	3"	3"	
Alder	2652984A	1-3/4"	4"	6"	
Cherry	2652985A	1-3/4"	4"	6"	
Maple	2652986A	1-3/4"	4"	6"	
Paint Grade	2652987A	1-3/4"	4"	6"	
Red Oak	2652988A	1-3/4"	4"	6"	
Alder	2652979A	1-3/4"	5"	7-1/2"	
Cherry	2652980A	1-3/4"	5"	7-1/2"	
Maple	2652981A	1-3/4"	5"	7-1/2"	
Paint Grade	2652982A	1-3/4"	5"	7-1/2"	
Red Oak	2652983A	1-3/4"	5"	7-1/2"	
Alder	2652974A	1-3/4"	6-1/2"	9"	
Cherry	2652975A	1-3/4"	6-1/2"	9"	
Maple	2652976A	1-3/4"	6-1/2"	9"	
Paint Grade	2652977A	1-3/4"	6-1/2"	9"	
Red Oak	2652978A	1-3/4"	6-1/2"	9"	
Alder	2652969A	1-3/4"	8"	12"	
Cherry	2652970A	1-3/4"	8"	12"	
Maple	2652971A	1-3/4"	8"	12"	
Paint Grade	2652972A	1-3/4"	8"	12"	
Red Oak	2652973A	1-3/4"	8"	12"	

		Dimension			
Specie	Part No.	Α	В	С	
Alder	2653014A	3"	3"	3"	
Cherry	2653015A	3"	3"	3"	
Maple	2653016A	3"	3"	3"	
Paint Grade	2653017A	3"	3"	3"	
Red Oak	2653018A	3"	3"	3"	
Alder	2653009A	3"	4"	6"	
Cherry	2653010A	3"	4"	6"	
Maple	2653011A	3"	4"	6"	
Paint Grade	2653012A	3"	4"	6"	
Red Oak	2653013A	3"	4"	6"	
Alder	2653004A	3"	5"	7-1/2"	
Cherry	2653005A	3"	5"	7-1/2"	
Maple	2653006A	3"	5"	7-1/2"	
Paint Grade	2653007A	3"	5"	7-1/2"	
Red Oak	2653008A	3"	5"	7-1/2"	
Alder	2652999A	3"	6-1/2"	9"	
Cherry	2653000A	3"	6-1/2"	9"	
Maple	2653001A	3"	6-1/2"	9"	
Paint Grade	2653002A	3"	6-1/2"	9"	
Red Oak	2653003A	3"	6-1/2"	9"	
Alder	2652994A	3"	8"	12"	
Cherry	2652995A	3"	8"	12"	
Maple	2652996A	3"	8"	12"	
Paint Grade	2652997A	3"	8"	12"	
Red Oak	2652998A	3"	8"	12"	

Custom Products | Summer 2024

# CONESTOGA™ wood specialties

## **Wood Corbels (continued)**

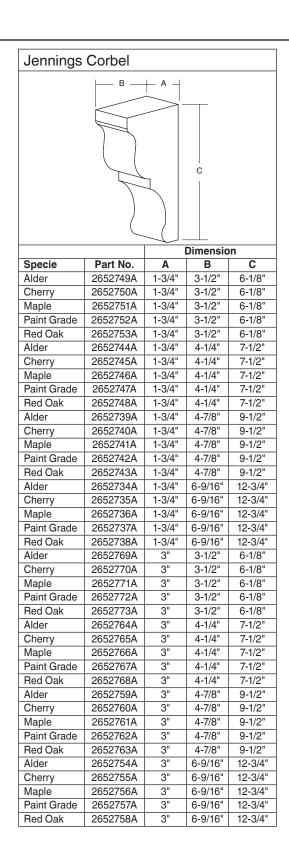


		Dimension			
Specie	Part No.	Α	В	С	
Alder	2652704A	1-3/4"	3"	3"	
Cherry	2652705A	1-3/4"	3"	3"	
Maple	2652706A	1-3/4"	3"	3"	
Paint Grade	2652707A	2652707A 1-3/4"		3"	
Red Oak	2652708A	1-3/4"	3"	3"	
Alder	2652699A	1-3/4"	4"	6"	
Cherry	2652700A	1-3/4"	4"	6"	
Maple	2652701A	1-3/4"	4"	6"	
Paint Grade	2652702A	1-3/4"	4"	6"	
Red Oak	2652703A	1-3/4"	4"	6"	
Alder	2652694A	1-3/4"	5"	7-1/2"	
Cherry	2652695A	1-3/4"	5"	7-1/2"	
Maple	2652696A	1-3/4"	5"	7-1/2"	
Paint Grade	2652697A	1-3/4"	5"	7-1/2"	
Red Oak	2652698A	1-3/4"	5"	7-1/2"	
Alder	2652689A	1-3/4"	6-1/2"	9"	
Cherry	2652690A	1-3/4"	6-1/2"	9"	
Maple	2652691A	1-3/4"	6-1/2"	9"	
Paint Grade	2652692A	1-3/4"	6-1/2"	9"	
Red Oak	2652693A	1-3/4"	6-1/2"	9"	
Alder	2652684A	1-3/4"	8"	12"	
Cherry	2652685A	1-3/4"	8"	12"	
Maple	2652686A	1-3/4"	8"	12"	
Paint Grade	2652687A	1-3/4"	8"	12"	
Red Oak	2652688A	1-3/4"	8"	12"	

		Dimension			
Specie	Part No.	Α	В	С	
Alder	2652729A	3"	3"	3"	
Cherry	2652730A	3"	3"	3"	
Maple	2652731A	3"	3"	3"	
Paint Grade	2652732A	3"	3"	3"	
Red Oak	2652733A	3"	3"	3"	
Alder	2652724A	3"	4"	6"	
Cherry	2652725A	3"	4"	6"	
Maple	2652726A	3"	4"	6"	
Paint Grade	2652727A	3"	4"	6"	
Red Oak	2652728A	3"	4"	6"	
Alder	2652719A	3"	5"	7-1/2"	
Cherry	2652720A	3"	5"	7-1/2"	
Maple	2652721A	3"	5"	7-1/2"	
Paint Grade	2652722A	3"	5"	7-1/2"	
Red Oak	2652723A	3"	5"	7-1/2"	
Alder	2652714A	3"	6-1/2"	9"	
Cherry	2652715A	3"	6-1/2"	9"	
Maple	2652716A	3"	6-1/2"	9"	
Paint Grade	2652717A	3"	6-1/2"	9"	
Red Oak	2652718A	3"	6-1/2"	9"	
Alder	2652709A	3"	8"	12"	
Cherry	2652710A	3"	8"	12"	
Maple	2652711A	3"	8"	12"	
Paint Grade	2652712A	3"	8"	12"	
Red Oak	2652713A	3"	8"	12"	







2652862A

2652863A

3'

6-1/2"

6-1/2"

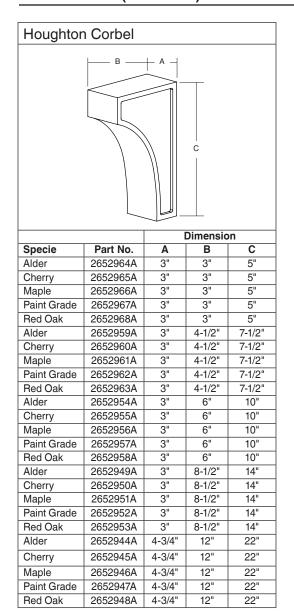
12-1/2"

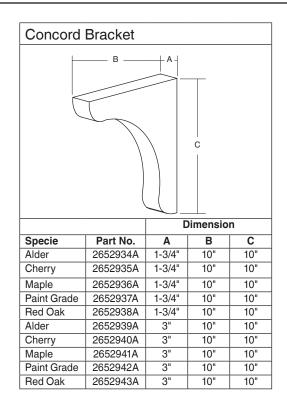
12-1/2"

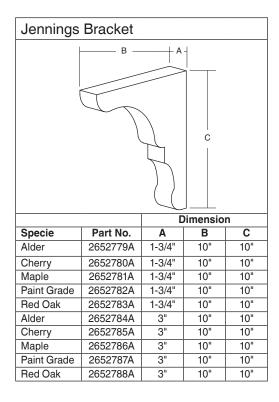
Paint Grade

Red Oak

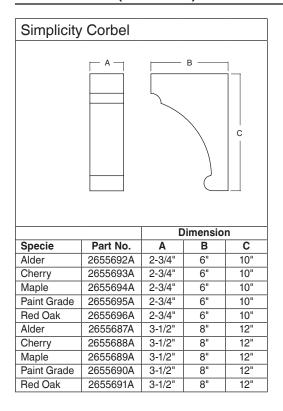





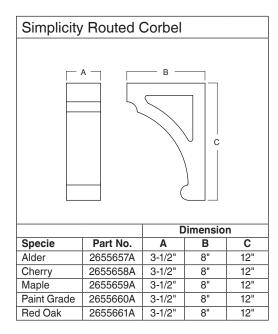






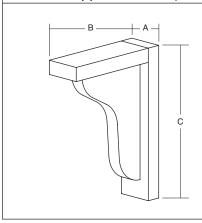








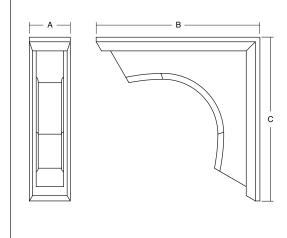
## Counter Support Bracket (must purchase in pairs)



		Dimension		
Specie	Part No.*	Α	В	С
Alder	2200186A	1-15/16"	5-15/16"	8-1/16"
Cherry	2200183A	1-15/16"	5-15/16"	8-1/16"
Maple	2200184A	1-15/16"	5-15/16"	8-1/16"
Red Oak	2200185A	1-15/16"	5-15/16"	8-1/16"
Alder	2200182A	1-15/16"	7-15/16"	10-1/16"
Cherry	2200179A	1-15/16"	7-15/16"	10-1/16"
Maple	2200180A	1-15/16"	7-15/16"	10-1/16"
Red Oak	2200181A	1-15/16"	7-15/16"	10-1/16"

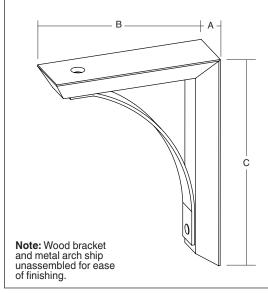
<sup>\*</sup>Part Number reflects each

#### Laurel Bracket



Part No.	Α	В	
		ט	С
2655823A	1-1/4"	5"	5"
2655824A	1-1/4"	5"	5"
2655825A	1-1/4"	5"	5"
2655822A	1-1/4"	5"	5"
2655827A	3-3/4"	9"	9"
2655828A	3-3/4"	9"	9"
2655829A	3-3/4"	9"	9"
2655826A	3-3/4"	9"	9"
2655831A	3-3/4"	9"	14"
2655832A	3-3/4"	9"	14"
2655833A	3-3/4"	9"	14"
2655830A	3-3/4"	9"	14"
	2655824A 2655825A 2655822A 2655827A 2655828A 2655829A 2655826A 2655831A 2655832A 2655833A	2655824A 1-1/4" 2655825A 1-1/4" 2655822A 1-1/4" 2655822A 3-3/4" 2655827A 3-3/4" 2655828A 3-3/4" 2655829A 3-3/4" 2655826A 3-3/4" 2655831A 3-3/4" 2655832A 3-3/4"	2655824A 1-1/4" 5" 2655825A 1-1/4" 5" 2655822A 1-1/4" 5" 2655822A 3-3/4" 9" 2655828A 3-3/4" 9" 2655829A 3-3/4" 9" 2655826A 3-3/4" 9" 2655831A 3-3/4" 9" 2655832A 3-3/4" 9" 2655833A 3-3/4" 9"

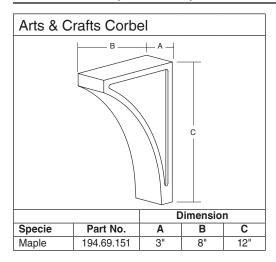
### Millwood Bracket with Metal Arch

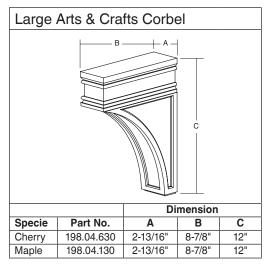


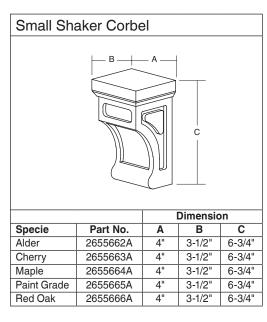
		Di	mensio	n
Specie	Part No.	Α	В	С
Charry	2656152A	2-1/8"	7"	9"
Cherry	2656160A	2-1/8"	9"	12"
Maple Wrought	2656154A	2-1/8"	7"	9"
	2656162A	2-1/8"	9"	12"
Red Oak	2656150A	2-1/8"	7"	9"
	2656158A	2-1/8"	9"	12"
White Oak	2656156A	2-1/8"	7"	9"
vville Oak		2-1/8"	9"	12"
	Cherry Maple	Cherry 2656152A 2656160A Maple 2656154A 2656162A Red Oak 2656150A 2656158A	Specie         Part No.         A           Cherry         2656152A         2-1/8"           2656160A         2-1/8"           2656154A         2-1/8"           2656152A         2-1/8"           2656152A         2-1/8"           2656152A         2-1/8"           2656150A         2-1/8"           2656158A         2-1/8"           White Oak         2656156A         2-1/8"	Cherry 2656152A 2-1/8" 7" 2656160A 2-1/8" 9"  Maple 2656154A 2-1/8" 7" 2656162A 2-1/8" 9"  Red Oak 2656150A 2-1/8" 7" 2656158A 2-1/8" 9"  White Oak 2656156A 2-1/8" 7"

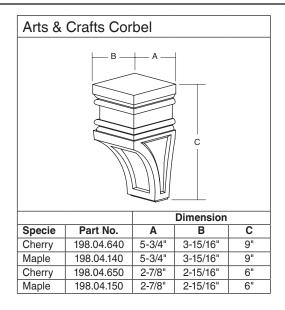
Please refer to pricing through Con-Nex, our online ordering program

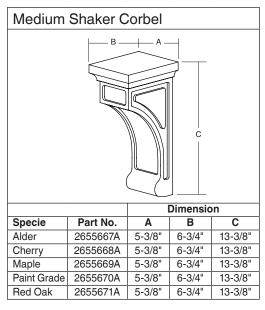


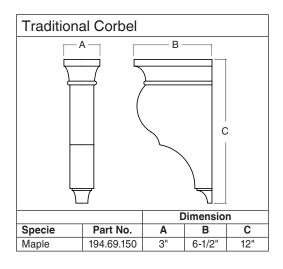




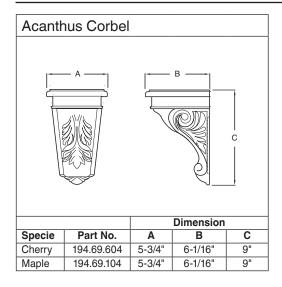


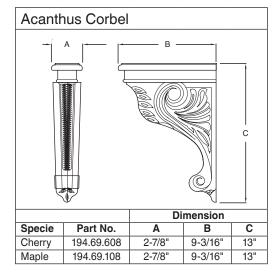


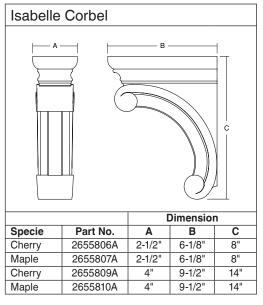


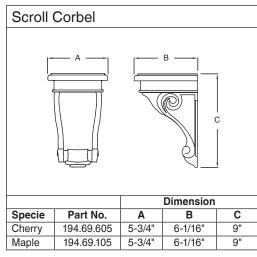


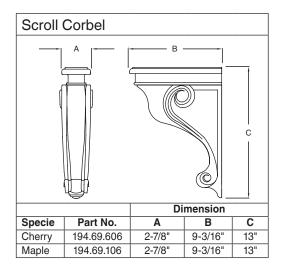


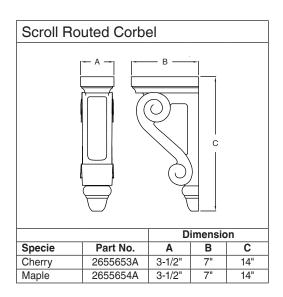






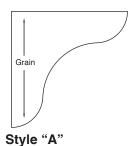


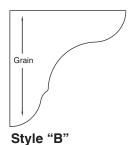






#### **Wood Knee Brackets**





- All published species available.
- Use Design Charge plus square foot Material Charge.
- · Material Category B.
- 3/4" thick standard, 1" thick optional (bracket only).
- Available unfinished or finished. See the Finishing Program Section for availability and pricing.
- 6 day Standard lead-time, 2 day Code Red expedite lead-time; add 5-6 days for finishing.

Knee Brackets			
Size	Style "A"	Style "B"	
6" x 6"			
9" x 9"			
12" x 12"			

#### **Installation Cleats**

- All published species available.
- Use Design Charge plus square foot Material Charge.
- · Material Category B.
- · Installation cleats sold in pairs.
- Brackets are 3/4" x 3" wide, sized 1-1/2" longer than the appropriate bracket for installation.
- Top cleat is designed to overlap back cleat by 3/4".
- Machine edge two long and one short edge; B2 profile on one short edge (leading edge).
- Available unfinished or finished. See the Finishing Program Section for availability and pricing.
- 6 day Standard lead-time, 2 day Code Red expedite lead-time; add 5-6 days for finishing.

Installation Cleats			
Cleat Size	Bracket Size	Design Charge	
Top: 3" x 8-1/4"	6" x 6"		
Back: 3" x 7-1/2"	0 x 0		
Top: 3" x 11-1/4"	9" x 9"		
Back: 3" x 10-1/2"	9 8 9		
Top: 3" x 14-1/4"	12" x 12"		
Back: 3" x 13-1/2"	12 % 12		

